DOOR INTERLOCK CONTROLLER

2 to 4 DOORS



ABOUT DXC341

DXC341 controls interlocking of 2 to 4 doors using door feedback sensors. It is a system which on request allows access to only one door for a predefined time and makes other door secure within the designated area. LED indication show forcible operation of a door, which is blocked by the system.

Door locking time and opening time can also be set on board. A no touch switch / touch switch is provided at the entry side of each door for access.

Two general purpose inputs (GPI) are provided for emergency door opening. Two general purpose outputs (GPO) are relay outputs which can be used to operate a siren.

FEATURES

- Four Door Open Switches
- Two General Purpose Inputs (GPIs), for any emergency action
- Four DOTL switch inputs for door position sensing
- Four relay outputs for Four Electromagnetic Locks of doors
- Two General Purpose Relay Outputs (GPOs)
- Green & red LED indications

SPECIFICATIONS

POWER Supply voltage External voltage: 90~264 V AC Internal voltage: 12V **INPUT** Door interface 2 Door Open Switch (No touch switch/ Touch Based Switch) per door Digital input 2 General purpose inputs OUTPUT Digital output 2 General purpose relay outputs 2 to 4 Relay outputs for magnetic Door status indicator 2 LED control per door CONFIGURATION Using DIP switches available on board CONFIGURABLE Door open time settings **PARAMETERS** DOTL time settings specifications at ambient of 25 °C unless specified otherwise DWELL time settings GPI action configuration GPO event configuration **ISOLATION** Mutual isolation between 1500 V AC RMS, 1 minute Relay and 12VDC power **ENCLOSURE** 270(L) x 212(W) x 48.60(H) Dimensions (in mm) MS, Powder coated Material Mounting Wall **TEMPERATURE, HUMIDITY** -20 to +55 °C Ambient, storage Ambient, operation -20 to +55 °C Relative humidity 5~95% RH, non-condensing

DOOR INTERLOCK CONTROLLER

2 to 4 DOORS

ACCESSORIES

ELECTROMAGNETIC DOOR LOCKS

A magnetic lock is a simple locking device that consists of an electromagnet and armature plate. By attaching the electromagnet to the door frame and the armature plate to the door, a current passing through the electromagnet attracts the armature plate holding the door shut. LED indications are used to show the door and lock status.

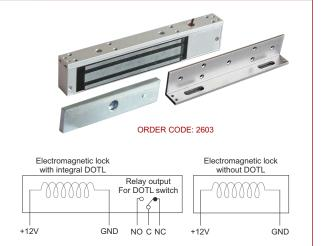
Holding force : Holding force 600lb/280Kg (99.99% pure copper coil used)

Rust protection : Blue zinc-plating

Armature thickness 12 mm for maximum holding force

250x48x27mm Dimensions 180(L)x38(W)x12(H) mm Armature plate

Mounting bracket 250mm X28mm X48mm Voltage 12VDC Current -20 ~ 60 °C Operating temperature



EMERGENCY SWITCHES

The emergency switch is used to open all the doors simultaneously in an emergency conditions.

Normally open Contact type

Standard structure Stainless steel panel, steel button Panel material Stainless steel, brush finish



ORDER CODE : 2641-1

ORDER CODE: 2605-1

92.3(H) x 29.7(W) x 21.5(D) mm 90(H) x 90(W) x 23(D) mm

NO TOUCH SWITCHES

No touch switch is used to access the door by simply passing the hand close to the switch. Detection is indicated by an LED. Blue indicates 'Normal' and Red indicates 'No touch detection'.

12VDC Input voltage

Contact rating 3A/120VAC 30VDC Operating temperature -20 °C ~ 50 °C 500000 operations



ORDER CODE: 2640

114(H) x 69(W) x 32(D) mm



ORDER CODE: 2604

86(H) x 86(W) x 32(D) mm

TOUCH BASED SWITCHES

Touch switch is used to access the door by pressing switch. LED indications are configurable from the controller side. Emergency switch is also available in a similar design.



ORDER CODE: 2657-1

87mmx146 5mm

FLP MAGNETIC LOCK AND SWITCHES

FLP Door Interlocking system, for operations in hazardous area. Ideal for current GPM norms for Clean rooms.

- Normally all doors remain closed
- Default 5 sec door release time
- Application : For Door Interlock operation in hazardous area like Bulk Drug, API etc.



ORDER CODE: 2658



ORDER CODE: 2661

DOTL SWITCHES

DOTL switch is used to determine the position of the door.

- Screw mount : 2 1/2" long
- Magnetic contact leads: 12" centre jacketed



ORDER CODE: 2659

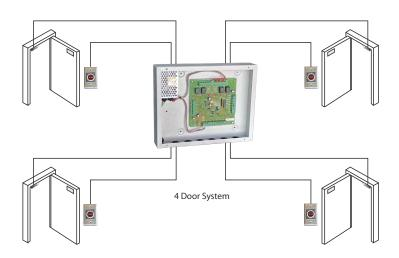
2 5x0 5"



DOOR INTERLOCK CONTROLLER

2 to 4 DOORS

APPLICATION



ORDERING INFORMATION

CONTROL UNIT

2683 - 🔲

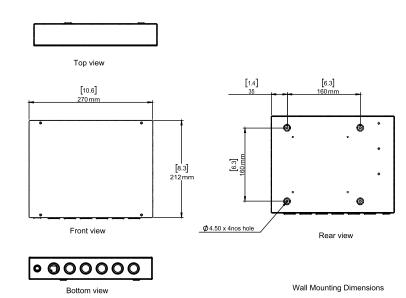
Product code	Α	No of doors
2683	1	2 doors
	2	3 doors
	3	4 doors

ACCESSORIES

ITEM	ORDER CODE
Electromagnetic Lock with DOTL (600LB) #1	2603
Electromagnetic Lock without DOTL (600LB) #1	2654
Electromagnetic Lock with DOTL (1200LB) #1	2655
Electromagnetic Lock without DOTL (1200LB) #1	2656
Emergency Switch - Square, without LED #3	2605-1
Emergency Switch - Square, with single LED (Red) #3	2605-2
Emergency Switch - Rectangular, without LED #3	2641-1
Emergency Switch - Rectangular, with single LED (Red) #3	2641-2
No Touch Switch - Square, Dual LED (Red, Blue) #2	2604
No Touch Switch - Rectangular, Dual LED (Red, Blue) #2	2640
Touch Switch - Square, Dual LED (Red/Green) *2	2606-1
Touch Switch - Square, Single LED (Green) #2	2606-2
Touch Switch - Rectangular, Dual LED (Red/Green) #2	2657-1
Touch Switch - Rectangular, Dual LED (White/Green) **2	2657-2
Flameproof Magnetic Lock *1	2658
Flameproof Magnetic Switch #2	2661
DOTL Switch#1	2659

- #1 = 1 required per door
- #2 = 2 required per door
- #3 = As required

DIMENSIONS



CAT616R0/A

radix®
www.radix.co.in

Dwyer: sales@radix.co.in

RADIX ELECTROSYSTEMS PVT LTD

EL-135/136/137, Electronics Zone

TTC Indl. Area, MIDC, Mahape